AN ORDINANCE 2016-08-18-0602

SETTING A PROPOSED AD VALOREM TAX RATE FOR FISCAL YEAR 2017, ALSO BEING TAX YEAR 2016, AT 55.827 CENTS PER \$100 OF TAXABLE VALUATION, WHICH INCLUDES 34.677 CENTS PER \$100 OF TAXABLE VALUATION FOR MAINTENANCE AND OPERATIONS AND 21.150 CENTS PER \$100 OF TAXABLE VALUATION FOR DEBT SERVICE; AND PROVIDING THAT SEPARATE ORDINANCES ADOPTING THE MAINTENANCE AND OPERATIONS TAX RATE AND THE DEBT SERVICE TAX RATE FOR TAX YEAR 2016 WILL BE CONSIDERED AT THE SEPTEMBER 15, 2016, CITY COUNCIL MEETING.

* * *

WHEREAS, property tax values are determined by the Bexar Appraisal District ("BAD") in conformance with state law; and

WHEREAS, values for the City of San Antonio recently reported by Bexar Appraisal District (BAD) for the Tax Year beginning January 1, 2016 and ending December 31, 2016 ("Tax Year 2016"), show an increase in net taxable value of approximately \$8.62 billion, or 9.55% above last year; and

WHEREAS, the property tax rate consists of two components, the Maintenance and Operations tax rate and the Debt Service tax rate; and

WHEREAS, the proposed Tax Year 2016 Maintenance and Operations tax rate is 34.677 cents per \$100 of taxable valuation; and

WHEREAS, the proposed Tax Year 2016 Debt Service tax rate is 21.150 cents per \$100 of taxable valuation, and is consistent with the requirements of the City's Debt Management Plan; and

WHEREAS, the two values combined represent a proposed tax rate for Tax Year 2016 of 55.827 cents per \$100.00 of taxable valuation, which exceeds the Tax Year 2016 effective rate of 52.428 cents per \$100 of taxable valuation; and

WHEREAS, in accordance with the requirements of Chapter 26 of the Texas Property Tax Code, the City Council will, by ordinance to be passed and approved on the same date as this Ordinance, set the dates, times, and locations for the two public hearings on the proposed tax rate that are required in order to adopt a tax rate that exceeds the lower of the rollback rate or the effective rate, which ordinance will also provide for publication, posting and broadcasting of all required public notices of each of the public hearings; and

WHEREAS, also in accordance with and pursuant to Chapter 26 of the Texas Property Tax Code, and applicable provisions of the City Charter, the City Council now wishes to provide that separate ordinances adopting the maintenance and operations tax rate and the debt service tax rate for Tax Year 2016 will be considered at the September 15, 2016, City Council meeting; NOW THEREFORE:

RKN 08/18 /16 Item # 4 A

BE IT ORDAINED BY THE CITY COUNCIL OF THE CITY OF SAN ANTONIO:

SECTION 1. The City Council hereby sets a proposed tax rate for Fiscal Year 2017, also being Tax Year 2016, of 55.827 cents per \$100 of taxable valuation, which is comprised of a maintenance and operations component of 34.677 cents per \$100 of taxable valuation and a debt service component of 21.150 cents per \$100 of taxable valuation. The proposed tax rate set out above is the tax rate recommended in the City Manager's proposed budget for Tax Year 2016. The proposed tax rate of 55.827 cents per \$100 of taxable valuation exceeds the effective rate for Tax Year 2016.

SECTION 2. The dates, times and locations of the two public hearings on the proposed tax rate that are required by Chapter 26 of the Texas Property Tax Code, to adopt a tax rate that exceeds the lower of the rollback rate or the effective rate, will be established by Ordinance to be passed and approved on the same date as this Ordinance, which Ordinance will also provide for publication, posting and broadcasting of all required public notices of each of the public hearings.

SECTION 3. Separate ordinances adopting the maintenance and operations tax rate and the debt service tax rate for Tax Year 2016 will be considered at the September 15, 2016 City Council meeting.

SECTION 4. This Ordinance is effective immediately upon the receipt of eight affirmative votes; otherwise, it is effective ten days after passage.

PASSED and APPROVED this 18th day of August, 2016.

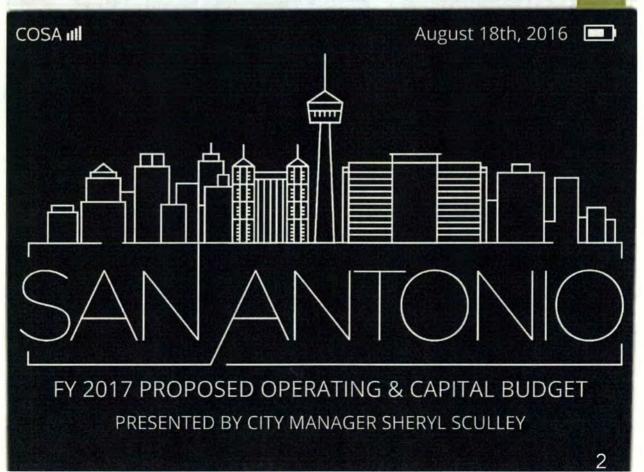
M

Ivy R. Taylor

TES ticia M. Vacek.

Agenda Item:	4A (in consent vote: 4A, 4B)								
Date:	08/18/2016								
Time:	11:43:07 AM								
Vote Type:	Motion to Approve								
Description:	An Ordinance setting the proposed tax rate for the Tax Year 2016.								
Result:	Passed								
Voter	Group	Not Present	Yea	Nay	Abstain	Motion	Second		
Ivy R. Taylor	Mayor		x						
Roberto C. Treviño	District 1		x						
Alan Warrick	District 2		x						
Rebecca Viagran	District 3		x						
Rey Saldaña	District 4		x						
Shirley Gonzales	District 5		x						
Ray Lopez	District 6		x			x			
Cris Medina	District 7		x			-	x		
Ron Nirenberg	District 8		x						
Joe Krier	District 9		х						
Michael Gallagher	District 10		x			0			





OVERVIEW

Budget is balanced and reflects City Council Policy Direction & Community Input

- Begins implementation of SA Tomorrow
- · Invests in Streets & Sidewalks
- · Enhances Public Safety and Neighborhoods Quality of Life

- Promotes World Heritage site
- Prepares for the City's Tricentennial Celebration

Fiscal Responsibility

General Fund is Structurally Balanced



Public Safety below 66%



Financial Reserves at 15%



No City Property Tax Rate Increase



Budget is balanced in FY 2017 & 2018

Budget maintains Excellent General Obligation Bond Credit Ratings







Community Priorities


Street Maintenance

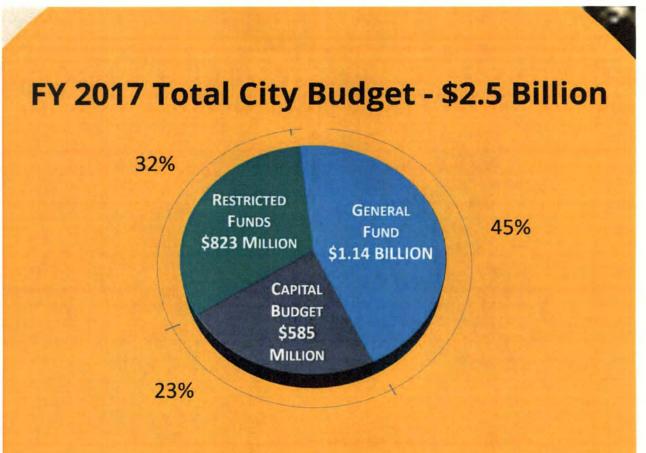
- Additional Police Officers & Firefighters
- Neighborhood Services
 - **Economic Development**
- Parks & Recreation

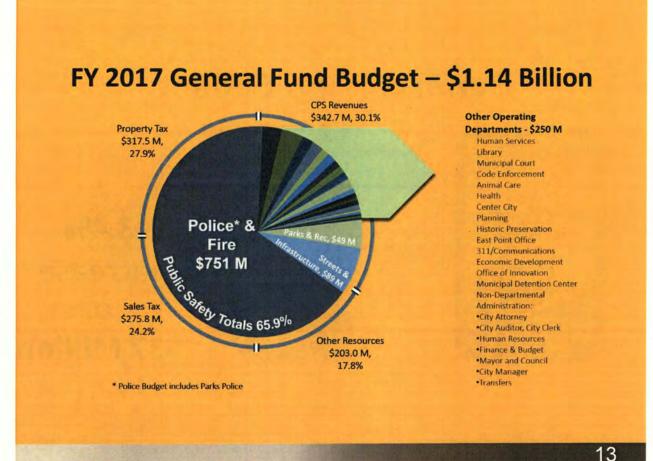


City Council Priorities from June 8 Goal Setting Session

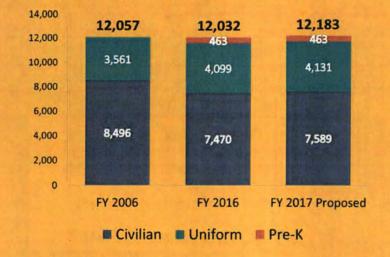
Streets &
SidewalksWorld
HeritagePublic Safety
Below 66%Ticentennial
CelebrationMore Police
& FirefightersAnimal Care
ServicesMore Tolice
& FirefightersMore Care
Development





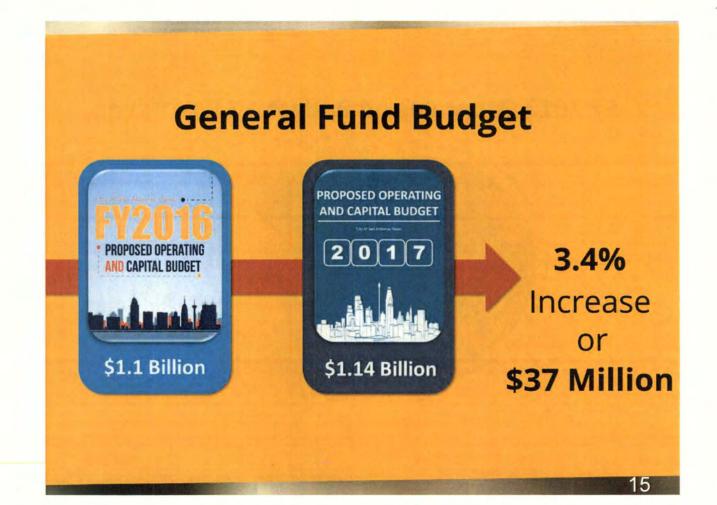


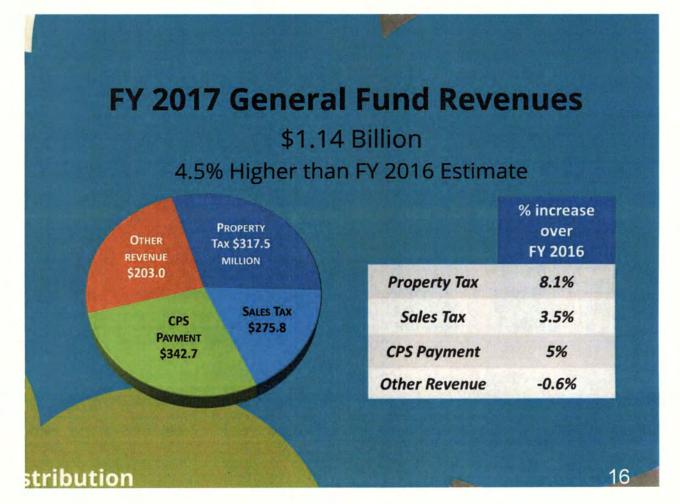
Total City Positions

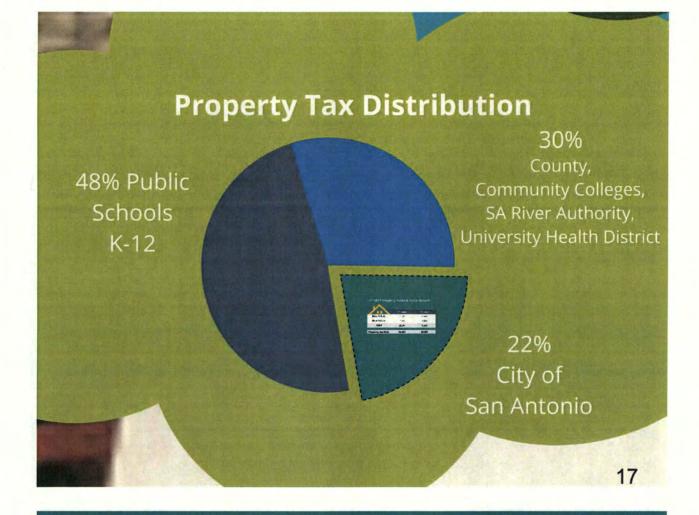


With Pre-K added, a net of 126 positions added

- 570 New Uniform Police and Fire/EMS added
- 907 Vacant Civilian positions eliminated
- 463 New Pre-K 4 SA Positions







FY 2017 Property Taxable Value Growth

	FY 2016	FY 2017
Base Values	10.7%	7.55%
New Values	2.8%	2.00%
Total	13.5%	9.55%
Property Tax Rate	55.827	55.827

City Tax Relief

\$42 Million in property tax revenue foregone

> Over 87,000 Seniors and nearly 9,100 Disabled Homestead

> > Exemptions

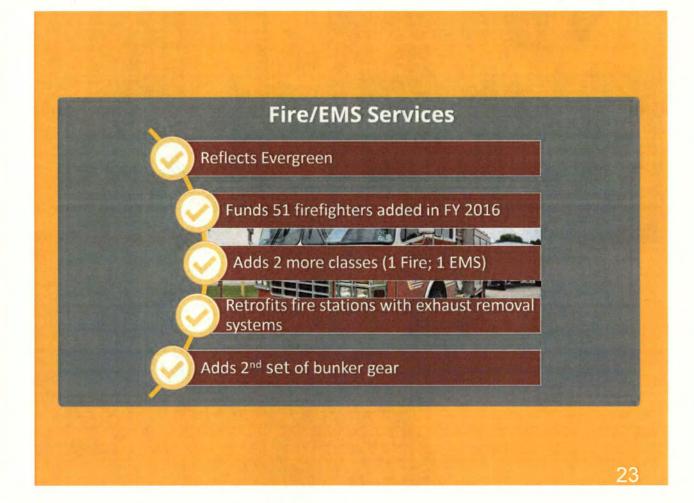
19

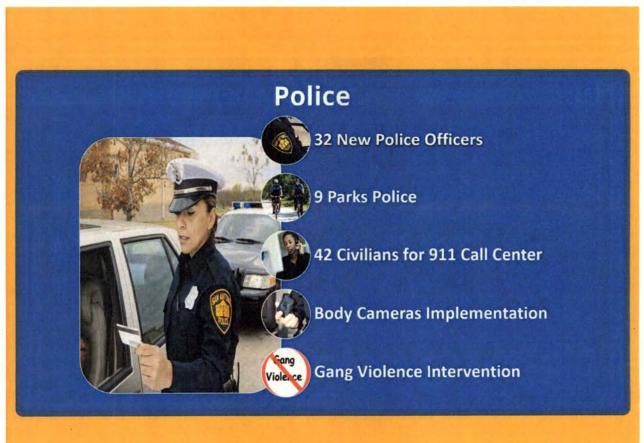


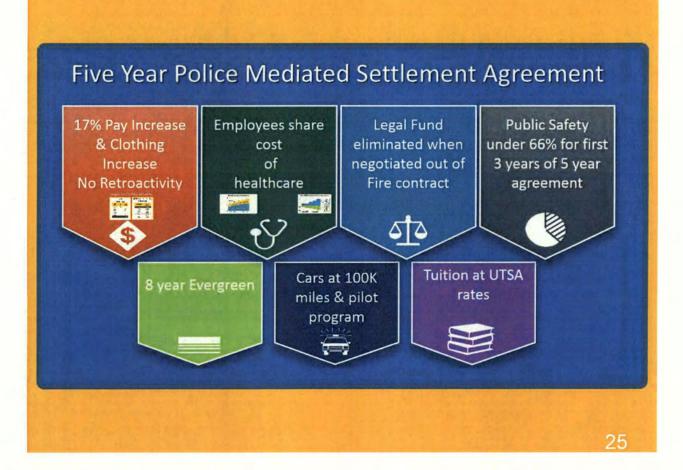
FY 2017 Budget Supports SA Tomorrow

- 2 Planners added for plan implementation
- \$250,000 to begin comprehensive plan implementation strategy for regional centers









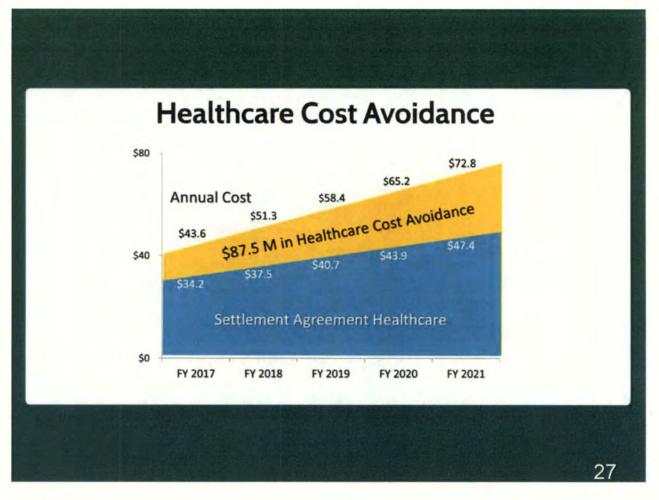
Wages and Clothing Allowance

17%

Fiscal Year	One Time	Re- curring	
2017	3%		
2018		3%	
2019		3%	
2020		3%	
2021		5%	
Total	3%	14%	

\$800 more in clothing Allowance

Fiscal Year	Annual Amount	
Today:	\$1,440	
2017	\$1,840	
2018	\$1,940	
2019	\$2,040	
2020	\$2,140	
2021	\$2,240	





Cost of Mediated Settlement Agreement

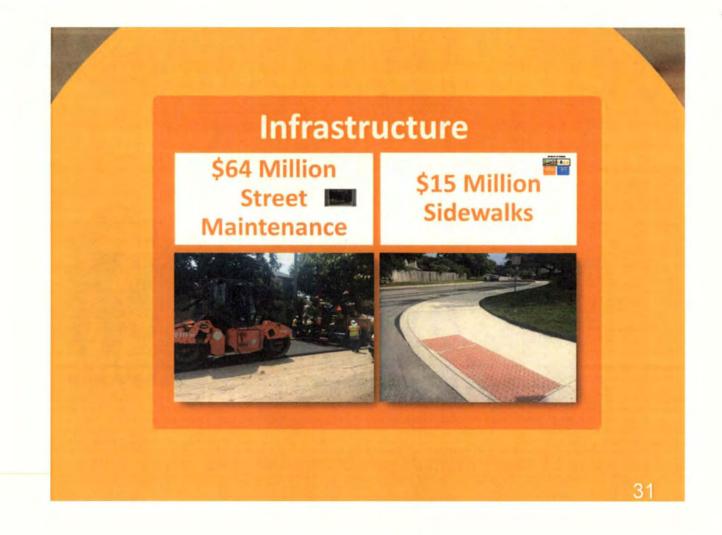



Municipal Court Detention Center

- Detention Center operations transfers to Police
 Department effective Oct 1
- Task force and Municipal Court Judge will study options for future of Detention Center and potential relocation of Municipal Court

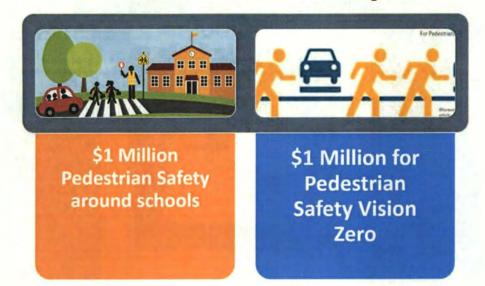








Pedestrian Safety








Animal Care Services



- 2 animal care service officers
- 3 new positions for return-to-owner program
- 5,000 additional spay/ neuter surgeries
- Capacity to pick up 2,000 more strays




Delegate Agencies



Increases allocation to workforce development and youth agencies



Funds ALL Domestic Violence prevention agencies at the current FY 2016 levels



Library M



Operating Funds for District 2 & District 6 New Libraries



Computer & Furniture Replacement at some branch libraries



Security Cameras & Security Access Card Systems



Parks & Recreation 🐴

7 positions and equipment to support maintenance and operations of new and renovated parks in 2012 bond program and linear creekway




Rosedale Park



Lackland Corridor





Center City Neighborhoods



Adds \$500,000 to incentivize infill development for a total of \$2.5 million

\$250,000 for San Antonio Local Initiatives Corporation (LISC)



Senior Services



Southside Lions Senior Center: 5 positions and operating costs (opens early 2017)



Northeast senior center 3 new positions and additional meals budget



Sustainability

\$75,000 for Air Quality Non-Attainment Public Health Study \$75,000 for Non-Attainment Education & Outreach







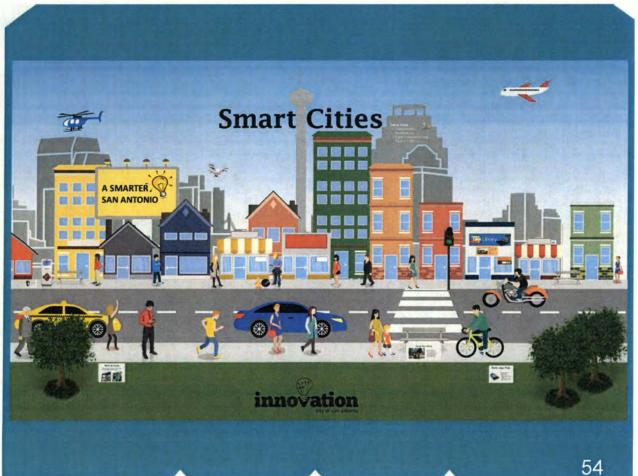


Tricentennial

\$1.2 Million in support for Tricentennial from Hotel Occupancy Tax

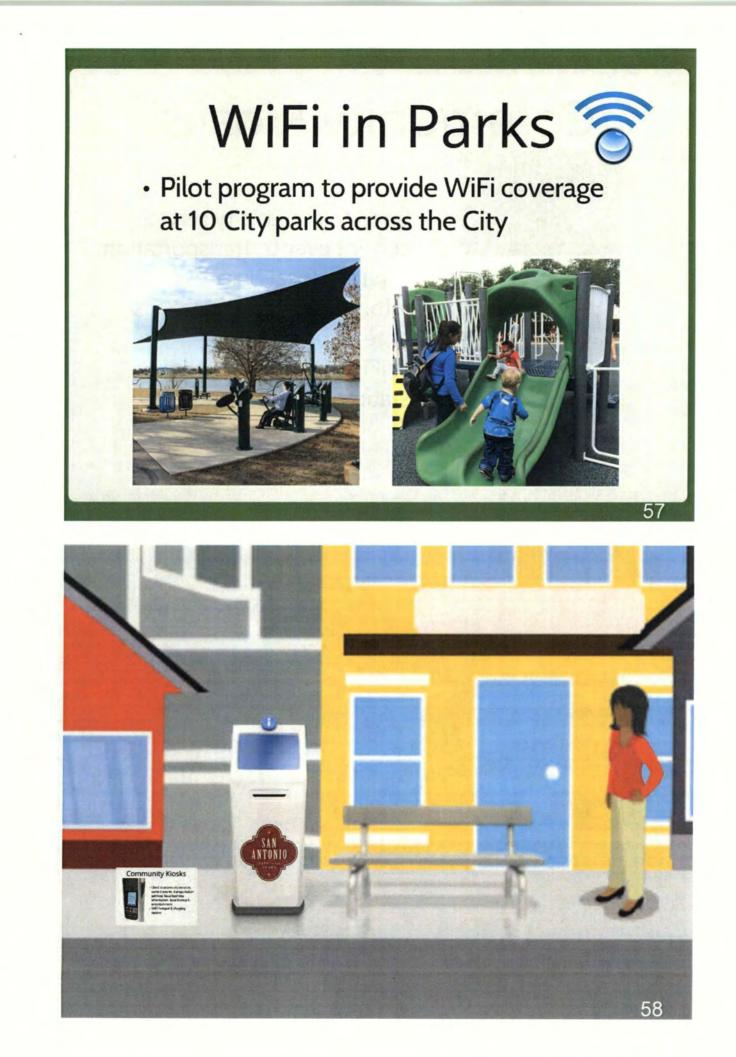
- \$250,000 for 3 temporary positions
- \$895,000 to support education and history activities, commemorative week, and marketing





Focus Areas Transportation Sustainability Digital Connected Living Total: \$13 Million






Community Kiosks



 Used to access city services, current events, transportation services, local business information, local history & entertainment.

59

 WiFi hotspot & charging station



Solar Benches




- Pilot would install benches at City parks and/or downtown area that include solar panels for charging devices
- Act as WiFi hot spot

Parks App Pilot



- Initial pilot would focus on linear creekway and 10 parks
- App will provide:
 - · Locations of amenities
 - Calendar and notification of activities
 - Communication with parks police and steward





Smart City Library (Potranco)



• Scheduled to open in fall 2016

- Co-located with the YMCA
- Self-service Kiosks & hold lockers
- Laptop dispenser within the library
- Free public WiFi
- Public spaces available



Current Smart City Projects





Civilian Employee Wage Increases 1 to 5%

Step Pay Plan Employees

- 1% Cost of Living Adjustment
- 2 to 4% Step Pay Plan
- \$13 per hour entry wage



Managerial & Professional

- 1% Cost of Living Adjustment
- Performance Pay allocation equivalent to 3% of wages



Employer of Choice Civilian Benefits Available Today

Health and Pension Benefits

Disability

Health Insurance

Wellness Program

Life Insurance

· Pension: 2 to 1 Match; 6% Employee and 12% City

Education and Other

- Tuition Assistance
- GED Preparation
- Computer Skills
- Leadership Development
- Supervisory Training
- VIA Bus Pass
- Deferred Compensation
- Cell Phone
- Reimbursement
- HOPE Program

Paid Leave

- 13 Holidays
- · Personal and Annual Leave
- Leave Buyback

68

Proposed 6 Weeks of additional Paid Parental Leave

- Current Benefits
 - 12 weeks of FMLA unpaid leave of which 6 to 8 qualify as disability with some level of pay
- Proposed Benefits
 - Adds 6 weeks of paid leave
 - Would allow most birth mothers up to 14 weeks of paid leave



69

24 hours of paid Wellness/Education Leave

- Covers wellness visits
- Attend school related functions for dependents



Tuition Reimbursement for Trades/ Applied Certificate Skills

- HVAC
- Electrician
- Plumber
- Aviation Mechanic,
- Computer Technician




71

72

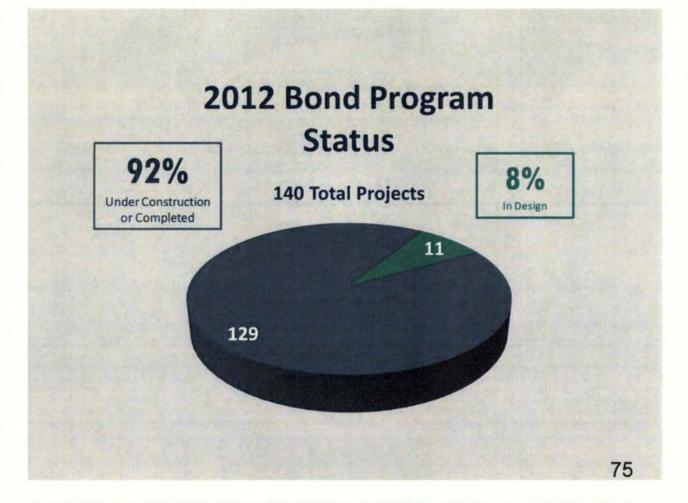
Police and Fire Uniform Housing Incentive Program


- First time buyers in San Antonio City limits
- Home buyers relocating to San Antonio City limits
- \$7,500 within City Limits
- \$15,000 within CRAG Area





FY 2017 CAPITAL IMPROVEMENT PLAN \$585 Million Neighborhoods Parks \$93 \$72 16% 12% Drainage \$60 **Airport Projects** 10% \$134 23% Information Streets Technology \$186 \$40 32% 74





\$171 Million Project Complete in December 2017



\$52.2 Million Project Complete in November 2017

76

