

SAN ANTONIO AIRPORT SYSTEM



Presented by: Russell J. Handy August 28, 2018



Why Statement

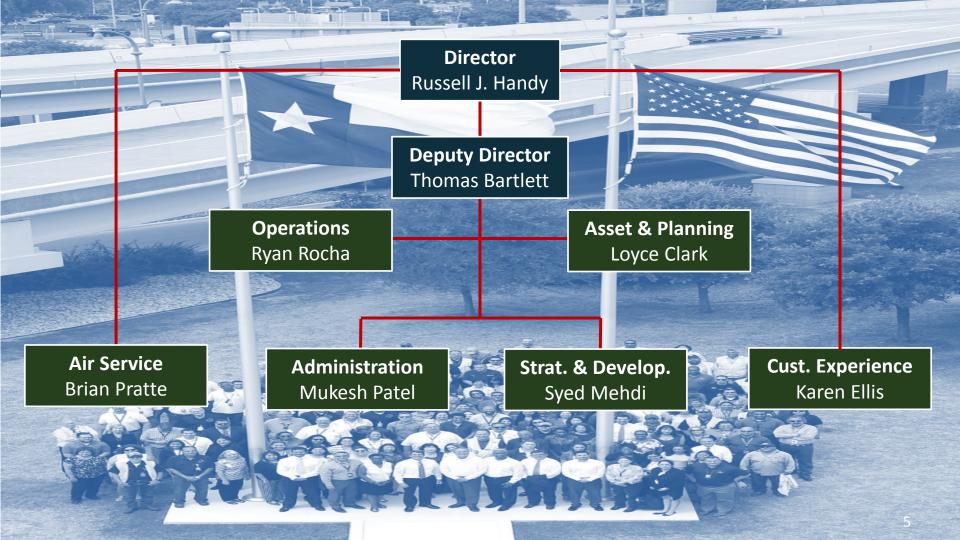
Empowered, professional team providing optimal air service and a phenomenal customer experience

Airport Department

Enterprise fund supported by tenant & passenger user fees and federal grants

Federal law mandates airport revenues be used for airport operations & capital improvements

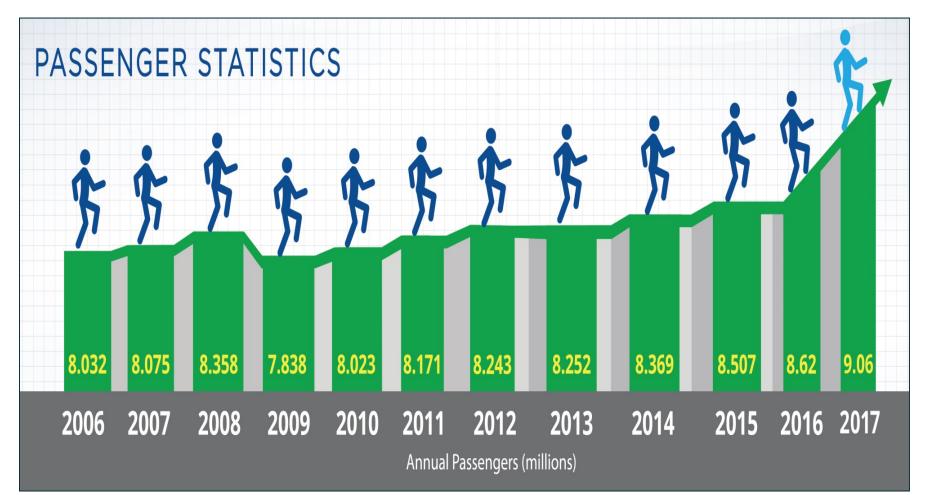
- Airport Operating & Maintenance Fund
- Capital Improvement Fund



FY2018 Accomplishments










Frontier Airlines

Non-Stop Markets





FY2018 Major Projects



FY 2018 Major Events

19,030 All-time record for passenger screened

O Times wait time through security checkpoints exceeded 20 minutes

676 General Aviation aircraft parked (cumulatively) at both airports



FY 2018: Strategic Plan Process

Ongoing Efforts

- Data-gathering
 - Existing conditions
 - Facility requirements
 - Aviation forecasts
- Public Involvement Program



www.sanantonio.gov/Aviation/Aviation-About/Strategic-Development-Plan

FY 2018 Enhancements



FY 2018 Enhancements

Fire Safety

Preventative

- 1 Airport Rescue Fire Fighter (ARFF) Training Coordinator
- 1 Fire Protection Specialist

Security/Law Enforcement

- 2 Police Officers
- 2 Operations Control Center Telecommunicator II

Preventative Maintenance

- Terminal Services: 4 Positions
- Facilities: 2 Positions

FY2019 Goals

Air Service

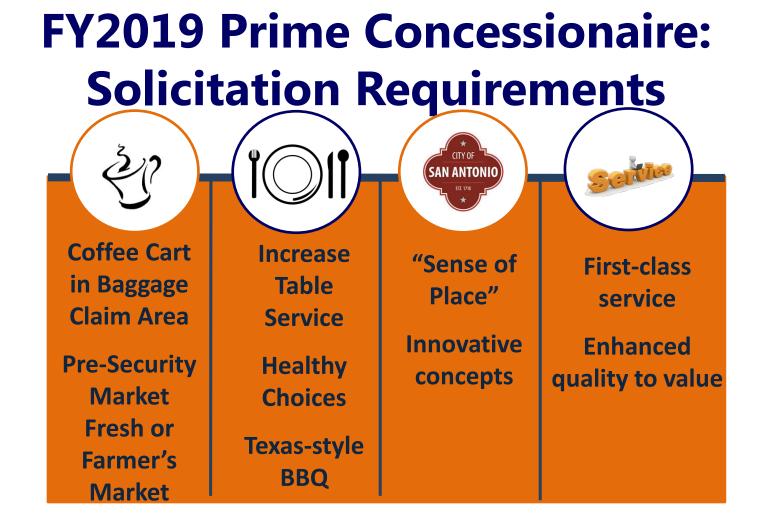
- Execute Strategic Air Service Marketing Plan
- Update Air Service Development Plan

Customer Experience

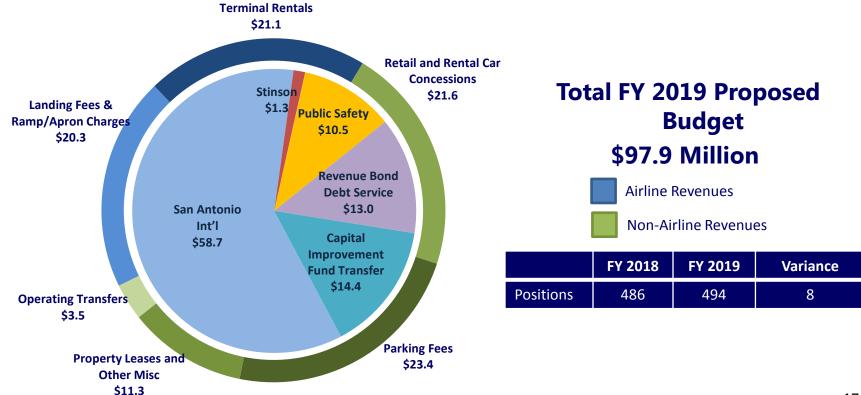
- New Food, Beverage & Retail Prime Concessionaire
- New Arts/Engagement Programs



 Reach Community Consensus on Ph I



Airport Operating & Maintenance Fund FY 2019 Budget Summary(\$ in Millions)



FY19 Enhancements: \$477,281

Safety & Security Enhancements



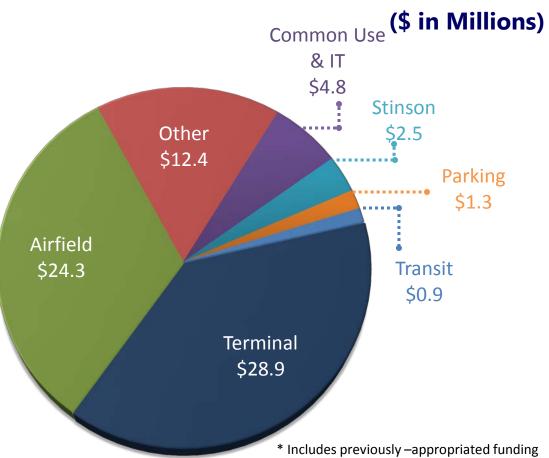
2 Security Compliance Analysts
 2 Airport Duty Managers
 1 Electrician III

Process Improvements



1 Sr. Accountant 1 Procurement Spec. III 1 Contract Officer

FY2019 – FY 2024 Aviation CIP



Continued focus on essential infrastructure needs balanced with meeting passenger growth requirements

Category	FY 2019	Total CIP
Terminal	\$28.9	\$33.7
Airfield	24.3	72.6
Other	12.4	25.2
Common Use & IT	4.8	28.0
Stinson	2.5	9.8
Parking	1.3	4.9
Transit	0.9	2.2
Total	\$75.1*	\$176.3

FY2019 Major CIP Initiatives



Terminals Expansion: \$8.5M

- Checkpoints
 expansions
- Additional gates

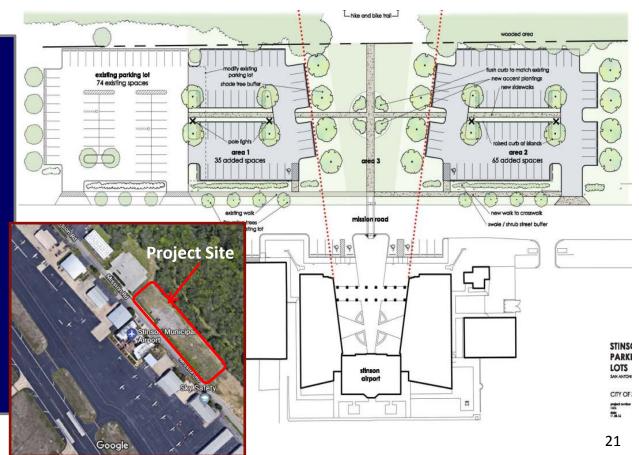


- Vaulted ceiling improvements
- Windows re-sealing

Other Projects: Fire Alarm Upgrades • \$1.4M Paging Modernization • \$2.2M Passenger Boarding Bridges • \$2.5M

FY 2019 Stinson Enhancements

- Upgrading an existing parking area into asphalt surfaced, striped spaces
- Additional 113 parking spaces
- Landscaped plaza
- Curbed medians, concrete sidewalks & drives, lighting, and vegetation.



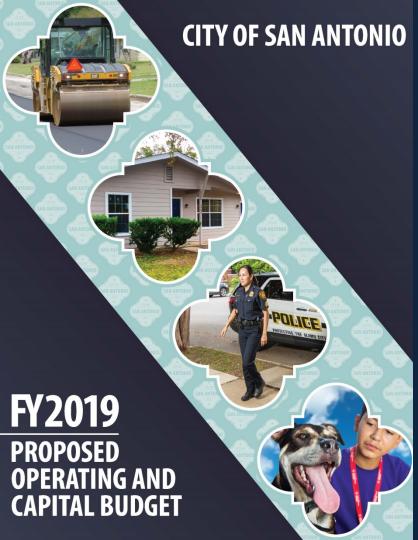
FY 2019 Stinson Enhancement





Monument & Directional Signage

Hike & Bike



SAN ANTONIO AIRPORT SYSTEM



Presented by: Russell J. Handy August 28, 2018