# City of San Antonio - Digital Kiosks



Brian Dillard, Chief Innovation Officer Brian Ramey, Orange Barrel Media/IKE

### Agenda



- Contract Extension Overview
- Current Digital Kiosk Locations
- Digital Kiosk Usage Rates
- Digital Kiosk Revenue
- Contract Extension Recap

#### **Digital Kiosk Contract Extension**

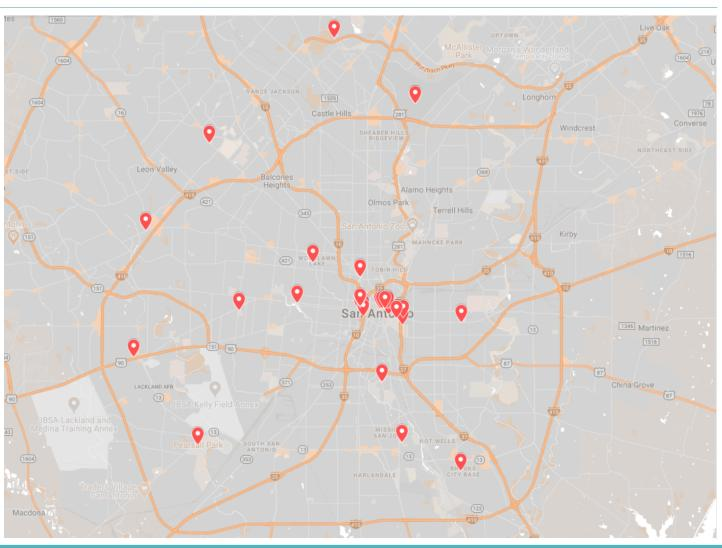


- Initial Contract (2018) 5 Years
- Contract Extension 8 Years + Initial 5 Years 13 Years
  - With 4 Additional 1-year options
- No significant changes to Contract Terms
- No additional kiosks in current scoping
  - Available option to add more

## **Digital Kiosk Locations**



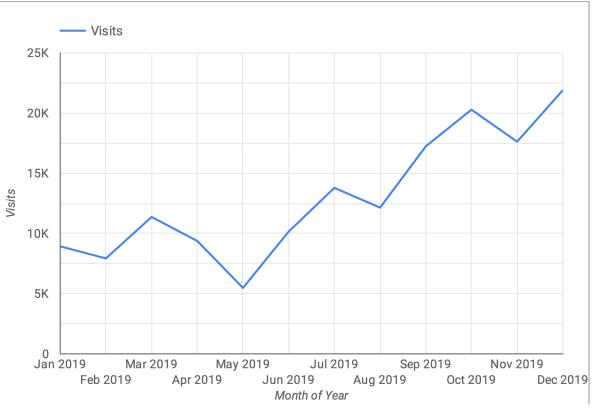
#	Location	Live Date
1	Airport Baggage Claim 1	10/15/18
2	Airport Baggage Claim 2	10/15/18
3	E Houston St between St Mary's & Soledad	10/16/18
4	Mission San José Visitor Center	10/17/18
5	Losoya St & E Commerce St	10/18/18
6	Mission Concepción Visitor Center	10/19/18
7	E Houston St & N St Mary's	10/26/18
8	E Houston St & Losoya St	11/15/18
9	Woodlawn Lake Park	12/2/18
10	Lincoln Park	12/8/18
11	Elmendorf Lake Park	12/21/18
12	Cesar E. Chavez & N Pecos St	3/13/19
13	VIA Centro Plaza 1 SE Corner	6/28/19
14	VIA Centro Plaza 2 NE Corner	6/28/19
15	VIA Five Points Transit Center	8/21/19
16	VIA Medical Center Transit Center	8/21/19
17	Pearsall Park	8/29/19
18	Alamodome Plaza North	8/30/19
19	VIA Kel-Lac Transit Center	8/31/19
20	VIA Brooks Transit Center	8/31/19
21	VIA Ingram Transit Center	9/12/19
22	Buena Vista St & N Pecos St	9/13/19
23	E Market St Convention Center	9/13/19
24	E Houston St & Navarro St	12/16/19
25	Cuellar Park	12/16/19
26	Hardberger Park	2/12/20
27	St Paul Square	4/17/20
28	S Frio St & Buena Vista St	8/7/20



## Digital Kiosk Usage Rates (2019)



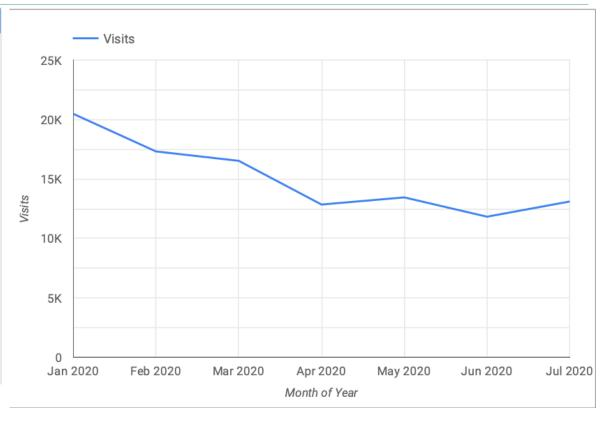
	Kiosk	Visits ▼
1.	Losoya & Commerce CSA-05	19,167
2.	Houston & Losoya CSA-12	13,094
3.	Houston & Riverwalk CSA-01	12,011
4.	Woodlawn Lake Park	11,489
5.	Mission San Jose - Visitor Center	10,438
6.	Houston & St Mary's CSA-02	9,602
7.	CSA-32 VIA Five Points	9,229
8.	Airport #2	8,521
9.	CSA-31 VIA Centro Plaza 1	6,384
10.	CSA-33 VIA Medical Center	5,701
11.	CSA-34 VIA Kel-Lac	5,501
	Grand total	156,191



## Digital Kiosk Usage Rates (2020)



	Kiosk	Visits ▼
1.	CSA-32 VIA Five Points	8,535
2.	Losoya & Commerce CSA-05	7,891
3.	CSA-31 VIA Centro Plaza 1	6,201
4.	VIA Centro Plaza 1	6,178
5.	CSA-17 Pearsall Park	6,029
6.	Woodlawn Lake Park	5,283
7.	Houston & Losoya CSA-12	5,241
8.	Houston & St Mary's CSA-02	4,688
9.	Houston & Riverwalk CSA-01	4,299
10.	CSA-40 Houston & Navarro	3,957
11.	Houston & Navarro	3,262
	Grand total	105,583



#### Digital Kiosk Revenue



- Y1 \$150k 2018
- Y2 \$175k 2019
- Y3 \$200k 2020
- Y4 \$204k 2021
- Y5 \$208,080
- Y6 \$212,241.60
- Y7 \$216,486.43
- Y8 \$220,816.16
- Y9 \$225,232.48

- All amounts based on Minimum Annual Guarantee (MAG) – 21.5%
- Minimum Annual Guarantee increase of 2% each additional year of term.
- Future Revenue Amounts could differ/increase based on additional ad revenue.

- VIA Revenue Share Agreement
  - 50/50 VIA Kiosk (VIA Owned Facility)
  - 60/40 VIA Kiosk (City ROW)

#### Digital Kiosk Contract Extension Recap



- Initial Contract (2018) 5 Years
- Contract Extension 8 Years + Initial 5 Years 13 Years
  - With 4 Additional 1-year options
- No significant changes to Contract Terms
- No additional kiosks in current scoping
  - Available option to add more

# City of San Antonio – Digital Inclusion Update



Brian Dillard, Chief Innovation Officer

#### **Current Digital Inclusion Efforts**

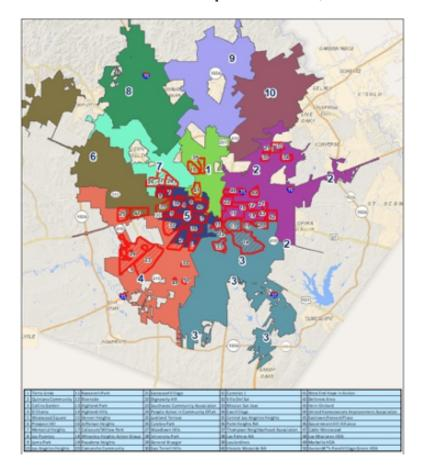


- SAFreeWiFi Expansion
  - 29 SA Public Library Locations/Parking Lots
- Hot Spot Distribution
  - NEISD, Edgewood ISD, PreK4SA, COSA Parks & Rec
- TEA Funding Match (Operation Connectivity)
  - SAISD, SouthSan ISD, NISD, Harlandale ISD, SWISD, Judson ISD
- Community Hubs
  - Eight Community Centers
- Digital Connectivity RFCSP Telecoms/ISPs (Blackout Period)
- Connected Beyond the Classroom (CBTC)

### **Connected Beyond the Classroom (CBTC)**



- Provide in-home school system access for up to 20,000 students
- Top 50 Neighborhoods
- Eight ISDs
  - SAISD (24)
  - Edgewood (8)
  - Harlandale (2)
  - South San (3)
  - Southwest (4)
  - Judson (1)
  - North East (3)
  - Northside (5)



#### **CBTC - Projected Timeline**



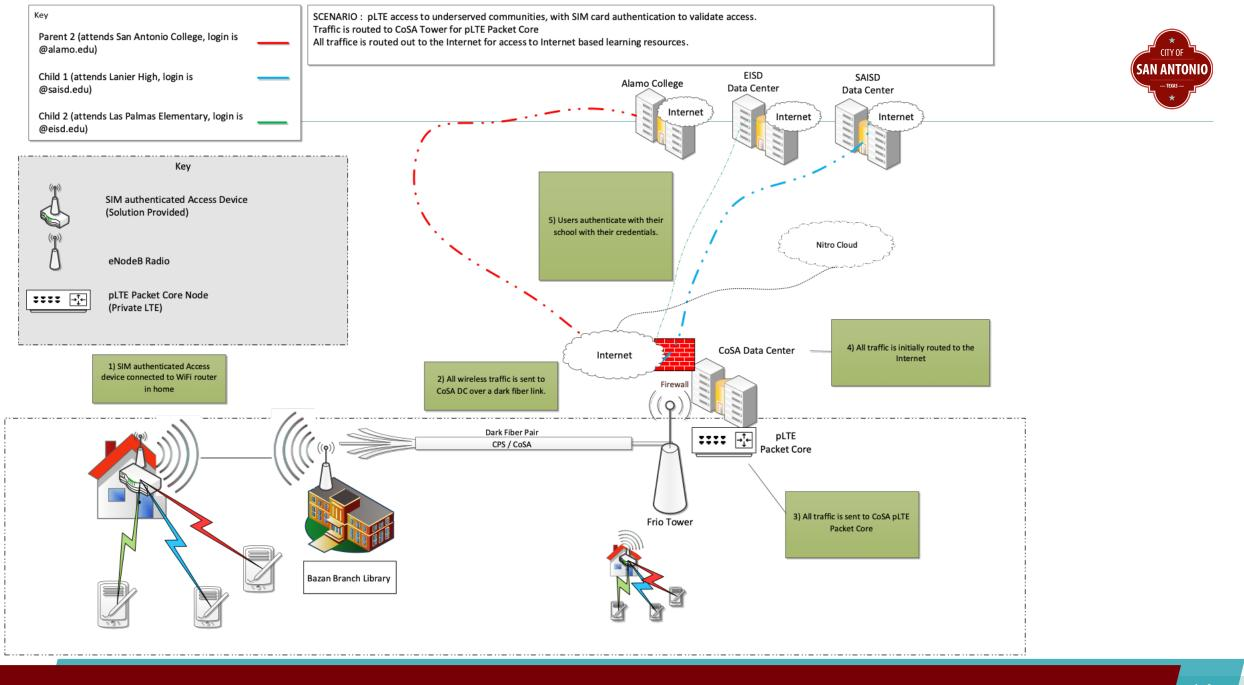
- June 2020 Business Case Built, User Requirements Identified by 50 Priority Neighborhoods
- July 2020 Planning with Independent School Districts and Alamo Community College
- August 2020 Vendor Bids, Contract Planning
- September 2020 Pilot in demonstration neighborhoods (Westside)
- October December 2020 Expand to Proof of Concept in 3 5 additional neighborhoods
- January September 2021- Expand to remaining neighborhoods

#### **CBTC - Phase 1**



- Westside Pilot/Proof of Concept (Sept Dec 2020)
  - Six neighborhoods; Lanier H.S. feeder pattern






## **Example Site Install**








#### Motorola Home Equipment



- CPE (Customer Premise Equipment)
- LTE client that will connect to Nitro network wirelessly
- Off-the-Shelf Wi-Fi Router to connect student devices in the home
- Cat5 Ethernet Connection between Wi-Fi Router and LTE Client



Provided Student Equipment

#### CBTC - Phase 2



- Replication of Efforts
  - Expansion of technology
  - Inclusion of remaining neighborhoods
  - Inclusion of remaining school districts
  - Full Deployment
    - Up to remaining 50 high priority neighborhoods

#### CBTC - Phase 2



- Identify/assess considerations when replicating across other school districts and neighborhoods:
  - E-rate regulations
  - Technology concerns
  - Asset limitations
  - Funding approaches
  - Sustainability measures
- Project Timeline (fiscal year): Q2 2021 Q4 2021

#### **Current Digital Inclusion Efforts**



- SAFreeWiFi Expansion
  - 29 SA Public Library Locations/Parking Lots
- Hot Spot Distribution
  - NEISD, Edgewood ISD, PreK4SA, COSA Parks & Rec
- TEA Funding Match (Operation Connectivity)
  - SAISD, SouthSan ISD, NISD, Harlandale ISD, SWISD, Judson ISD
- Community Hubs
  - Eight Community Centers
- Digital Connectivity RFCSP Telecoms/ISPs (Blackout Period)
- Connected Beyond the Classroom (CBTC)

# City of San Antonio – Digital Inclusion Update



Brian Dillard, Chief Innovation Officer