COVID-19 Response and Recovery & Resiliency Plan

Presented by Ana Bradshaw, COVID-19 Financial and



City Council "A" Session

Performance Liaison

01

Accepting \$46.8M for EHAP and amending guidelines

02

Accepting \$13.9M and appropriating \$27.0M for COVID-19 Vaccination Plan Budget

03

Realigning budgets and reallocating \$14.0M for hospitality with focus on restaurant/bar industry

Today's Council Action



Emergency Housing Assistance Program

Created in April 2020

In response to COVID-19

Eligibility

- City of San Antonio and Bexar County Resident
- COVID-19 Hardship
- <80% AMI

Assistance

- Rental
- Mortgage
- Utility
- Cash Grant for groceries, fuel and medicine

Emergency Housing Assistance Program Budget

Phase 2: Phase 3: \$26.9M \$34.3M Phase 4: Phase 1: \$46.8M \$25.6M \$133.6 Million











Emergency Housing Assistance Program
Total Assistance Approved: \$72.2 Million

as of February 9, 2021

Current – As of October 1, 2020

AMI		Month 3				
	Rent/ Mortgage	SAWS	CPS	Internet	Cash Grant	Cash Grant
<50%				/	Up to \$300	\$500
51% - 80%						\$250

EHAP Program Allowances

Proposed Months 1-6 **AMI** CPS Rent/Mortgage SAWS Internet <80%

EHAP Program Allowances

Improve Referral System

- Expand Benefits Navigation Human Services
- Referral services include Food, Childcare, Transportation, SNAP Enrollment, Job Training, Pet Care Support, Gift card
- More holistic approach and long term

Application Assistance Program

- Assist residents who do not have access to technology
- Contractor Point-of-Contact for gathering documents and application submission

EHAP Administrative Enhancements



Monitor vaccine doses received and Monitoring administered Expand access to mass vaccination clinics Access Ensure equity is at the heart of vaccine Equity distribution Clearly communicate to the community where vaccine is available

Vaccination Priorities

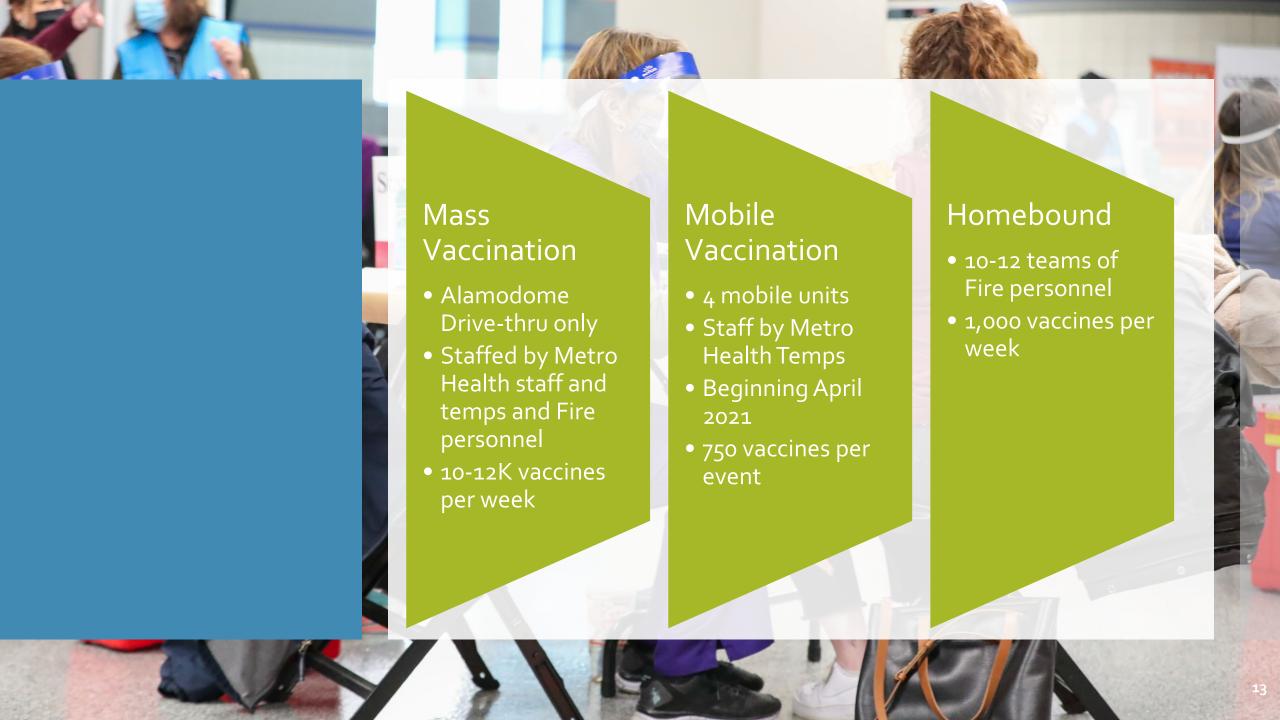
Vaccination Programs

- Mass Vaccination
- Mobile Vaccination (beginning April 2021)
- Homebound









Program Budget

Funding Sources

- Centers for DiseaseControl –\$13.9 million
- FEMA
 reimbursement –
 100% cost share for
 eligible expenses

Estimated Costs

- Mass Vaccination -\$15.9 million
- Mobile Vaccinations -\$7.1 million
- Homebound -\$4.0 million

\$27.0 Million

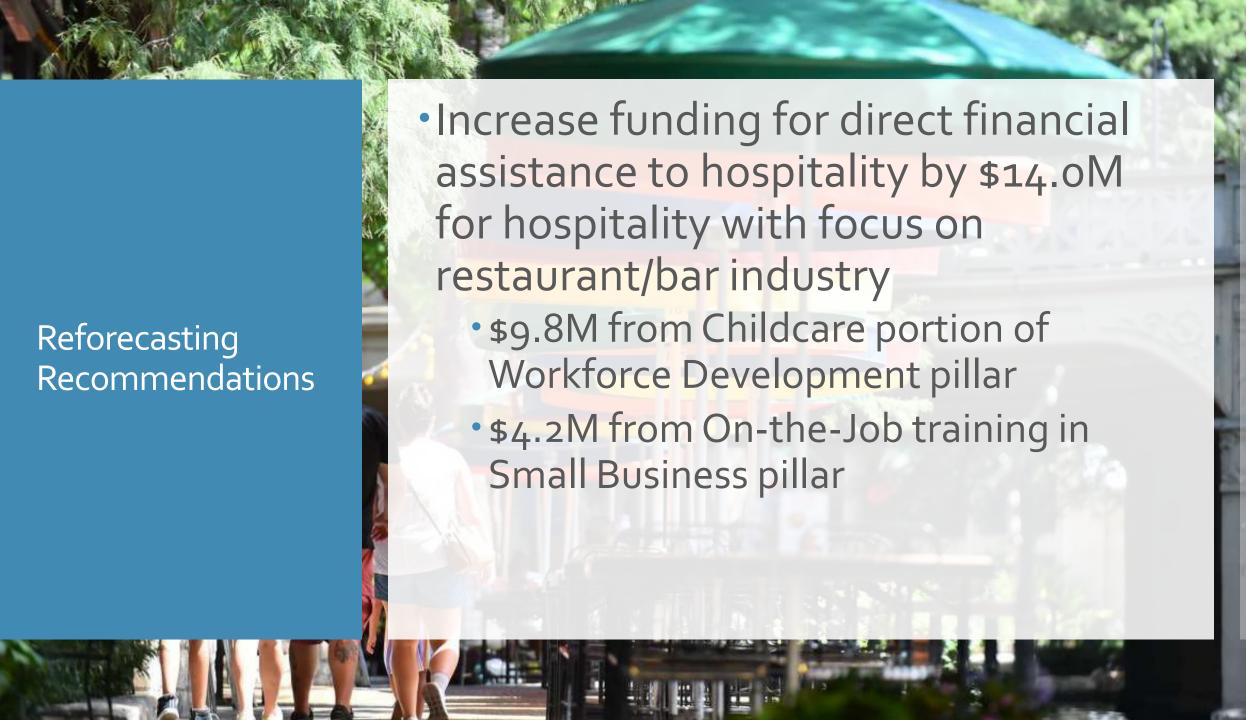
January – September 2021

Monthly Financial Report



Spending Adjustments

Program	Budget as of Dec 2020	Spending Adjustment	Revised Budget
Recovery and Resiliency	\$265.4	\$0.4	\$265.7
Health Implementation	50.8	(3.5)	47.3
Emergency Response	174.1	1.4	175.5
Other CARES Programs	84.4	_	84.4
Total	\$574.6	\$(1.7)	\$573.0



Program	Adopted Budget	Revised Budget	Balance to Spend
Recovery and Resiliency			
Workforce Development	\$ 75.0	\$ 65.2	\$ 49.4
Housing Security	120.4	120.8	39.5
Small Business	42.7	52.5	14.9
Digital Inclusion	27.3	27.3	25.9
Health Implementation	50.8	47-3	\$32.5
Emergency Response	174.1	175.5	0
Other CARES Programs	84.4	84.4	50.5
Total	\$574.4	\$ 573.0	\$ 212.7

Reallocation Adjustments

January Financial Report Highlights



\$369.0 M (of \$575.8 M) total expense since March 2020

\$

Budgets re-forecasted and report reflects updated planned amounts



Finalize hospitality assistance program for hospitality with focus on restaurant/bar industry

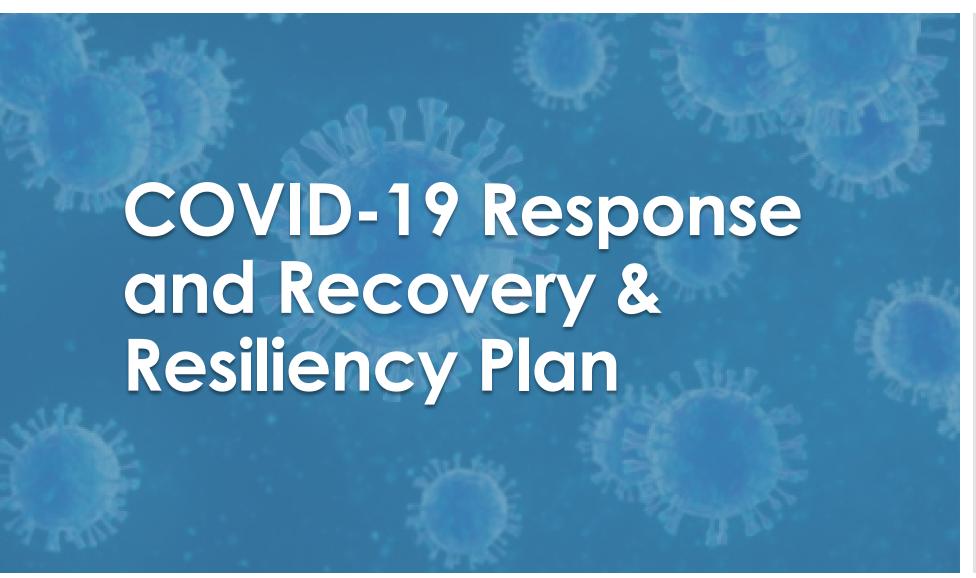


Continue to work with federal agencies on December 2020 stimulus detail and prepare for potential new stimulus funds



Continue to review monthly expenses

Next Steps





City Council "A" Session

February 18, 2021